

Clackamas River Water

Monthly Update

April 2022



Table of Contents

Monthly Update	3
Contracts Log	
Summary of Legal	3
Public Records Request Received	3
Financial Reports	4
Statistics	5
Activity Reports	6
System Operations & Engineering	7
Operation Statistics	
Project Updates	8 -9
Water Resources & Water Quality	10
Water Distribution Charts	10
Sampling Reports	11
Regulatory	
Non-Regulatory	11
Winter Conditions Report	12

Contracts Log

(Executed since last board meeting March 10, 2022)

Company	Product / Service	Rates	Eff. Date	Exp. Date	New/Amended/ Extended
City Wide Facility Solutions	Janitorial Services & Supplies	NTE \$92,000	3/15/22	3/30/2023	Amended and approved by the Board March 10, 2022
FCS Group	Rate Modeling	NTE \$50,000	5/1/22	4/30/23	Extended
Professional Credit Services	Debt Collection		4/1/22	4/1/24	Extended

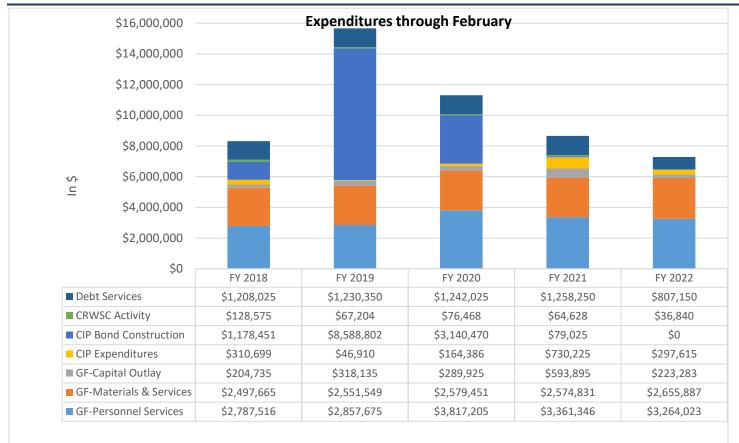
Summary of Legal

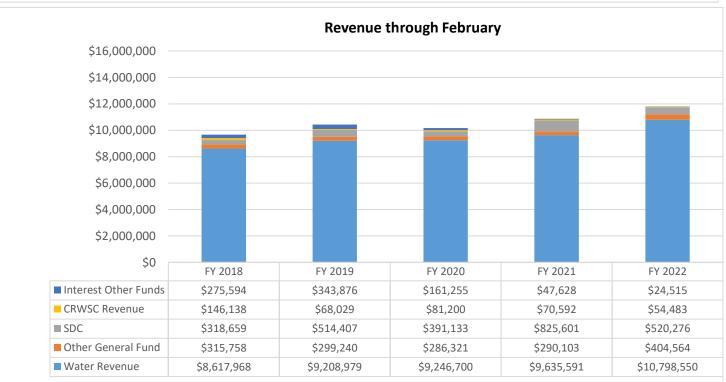
	M	arch 2022
Harrang Long Gary Rudnick monthly retainer	\$ 4	4,240.00
Harrang Long Gary Rudnick work outside of retainer/Client Cost	\$	4.00
Sub-contracted legal services	\$_	
Total Legal	\$	4,244.00

Public Records Request Received

Number of Records Requests Received in March 2022

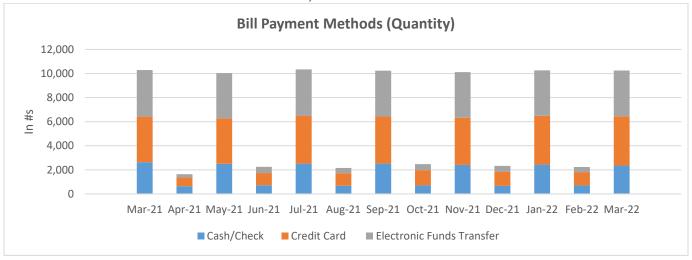
0

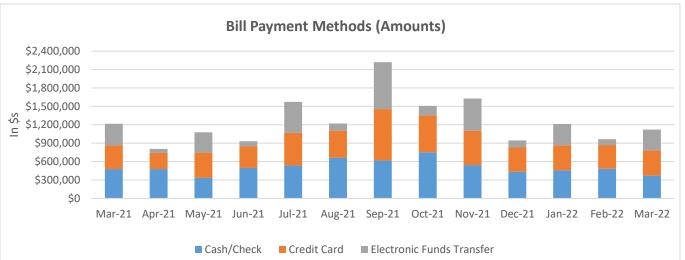




¹⁾ Water revenue is up due to heat waves in June & Aug. causing greater water use for the summer billing cycles. 2) Other General Fund revenue is higher than average primarily due to receiving reimbursement for Ice Storm expenses from the state. 3) There are no costs for CIP Bond as that fund was closed out in FY 2021 but will be reported in the 5-year graph until 2026. 4) Personnel Services expenses were high in FY 2020 due to the payment of the PERS transitional liability.

Residential Customers are billed on the even months, Commercial Customers are billed on the odd months.

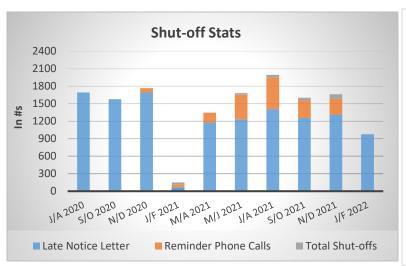


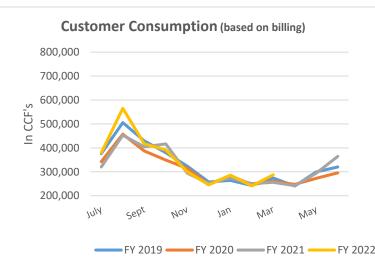


Cash/Check — Received via Lockbox, Counter

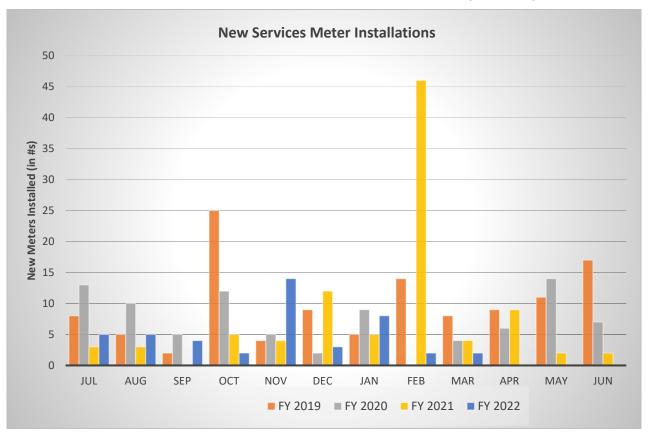
Credit Card — Received via CRW Initiated Automatic Payment, Walk-ins/Phone Calls, and Website

Electronic Funds Transfer — Received via Bank to Bank Transfer, Automatic Checking Withdrawal (RapidPay)

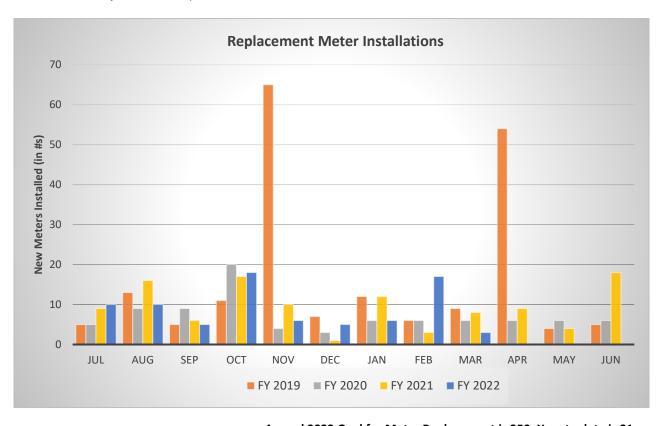




*Reminder Phone Calls are made during the even months. Shut offs occur the following month. **Jan/Feb late notice number is an estimate *No late notices Sept-Dec. '20; reinstated February and sent in May 2021



No new services for Feb. FY20 & Sept. FY21 -



Annual 2022 Goal for Meter Replacement is 350- Year to date is 31

	Leak Repairs Made (all pipe sizes)	Leak Detection Completed (miles)	Hydrant Maintenance	Locate Requests	Valve Maintenance & Mapping	After- hours Callouts	Meter Maintenance Tasks	Cross Connection Inspections
Mar. 2021	1	12.6	80	522	106	9	36	12
April 2021	0	11.3	42	584	126	8	25	2
May 2021	0	9.1	27	457	48	7	27	2
June 2021	1	15.2	205	500	323	12	17	3
July 2021	1	6.3	110	450	24	5	200	5
Aug. 2021	0	3.7	160	472	4	0	100	0
Sep. 2021	2	10.82	156	524	0	8	74	1
Oct. 2021	1	17	12	398	18	4	25	14
Nov. 2021	3	0	0	331	0	5	64	1
Dec. 2021	2	0	98	285	6	8	2	0
Jan. 2022	1	0.0	14	370	1	19	63	0
Feb. 2022	3	0.0	50	387	19	2	23	7
Mar. 2022	3	0.0	20	516	1	7	24	1
Total 2022 year to Date	7	0.0	84	1273	21	281	110	8
2022 Annual Goal	N/A	120.0	1,120	N/A	500	N/A	N/A	96

Note - Annual maintenance goals are established based on several criteria including; AWWA Best Management Practices, identified system priority maintenance and repair focus needs, and internal/external project forecasts.

Private Development Projects

Private Project Tracking – April 2022

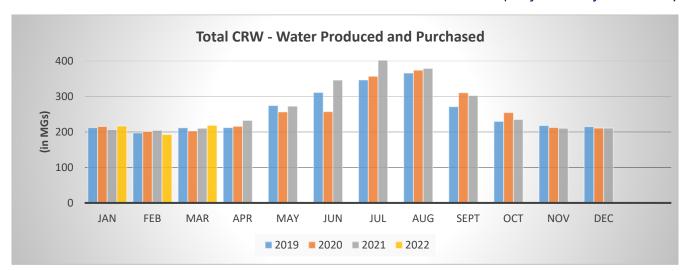
Project No.	Name	Description	Phase	Status
16-5205 Private	Glen Oak Master Meter	8" Master Meter to Oregon City	Const.	Punch list underway.
19-5240 Private	Home2 Suites	12" main for 101-unit hotel, 4" meter	Const.	Punch list underway.
19-5252 Private	Heirloom Apartments	8" & 12" mains for 286-unit apartments, (4) 3" meters, (7) 2" meters	Const.	Punch list underway.
19-5254 Private	D St. Improvements	Road Extension with utilities (at Fuller P&R)	Const.	Punch list underway.
19-5255 Private	Fuller Station Affordable Housing	100-unit Multi-family housing, 4" meter	Const.	Punch list underway.
19-5256 Private	Residence Inn by Marriot	117-unit Hotel at Clackamas Town Center, 4" meter	Const.	Punch list underway.
20-5262 Private	Bonaventure Senior Living	6" fire service and 3" meter	Const.	No activity.
20-5272 Private	Elite Motors	8" Main and 1" Meter	Design	No activity.
21-5283 Private	NCSD Facility	1 - 6" Fire Service 3 - domestic meters	Const.	Punch list underway.
21-5284 Private	Quail Park	15 lot subdivision in Milwaukie	Design	Plan review.
14-5169 Private	Church of Portland	6" Fire Service and 2" domestic meter	Const.	Punch list underway.
21-5285 Private	130 th Industrial Park	3-fire services 3-commercial services	Const.	Construction scheduled for late summer.
18-5288 Private	Copper Heights	Residential 30 lot subdivision	Design	Plan review.

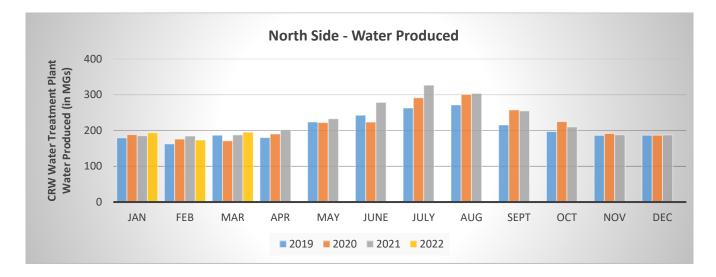
Capital Project Tracking

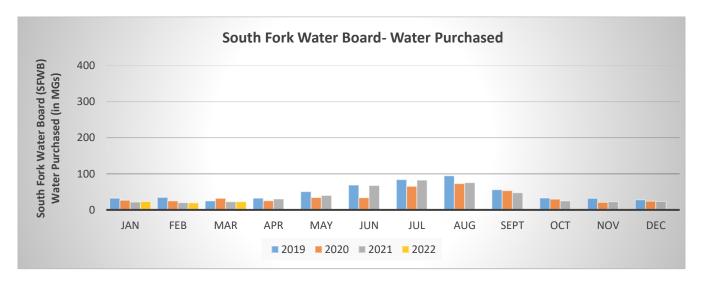
Capital Project Tracking							
Project No.	Name	Total Budget BN 2021-23	Total to Date* (Thru Jan. 2022)	Remaining Budget	Status		
5274	ODOT/City/Clackamas County DTD	\$250,000	\$2,499	\$247,501	Utility Coordination.		
5275	Athens Drive Waterline	\$641,000	\$74,852	\$566,148	Construction starts 4/4/22		
5276	Fawn Ct. Waterline	\$277,000	\$0	\$277,000	No Activity.		
5277	Leland Road Master Meter	\$493,000	\$0	\$493,000	No Activity.		
5273	Redland Rd. Waterline Phase 1	\$1,080,000	\$3,622	\$1,076,378	Design in progress.		
5270	Linwood Road Improvements	\$328,000	\$110,135	\$217,865	Misc. CRW construction ongoing. County moved schedule for project to start this Sept.		
5278	Monroe Street Improvements	\$940,000	\$721	\$939,279	Designing progress.		
5279	Maple Lane Road Waterline	\$846,000	\$39,959	\$806,041	Design in progress.		
5280	Pump Station Chlorine	\$168,000	\$1,365	\$166,635	Study Phase beginning.		
5281	WTP Polymer Feed System	\$476,000	\$0	\$476,000	No Activity.		
5282	WTP Filter Valve Replacement	\$692,000	\$4,921	\$687,079	Design in progress.		
5253	82nd Dr. Waterline - Phase 1 (Carryover)	\$97,000	\$46,974	\$50,026	Complete.		
5287	90th St PS Electrical	\$125,000	\$55,825	\$69,175	Construction complete.		
	Totals	\$6,413,000	\$340,873	\$6,072,127			

Notes:

^{*} Includes all costs through all project phases (planning, design, construction), spanning multiple fiscal periods as applicable.







Regulatory

All 73 samples collected and analyzed for the March monitoring period showed no presence of coliform/E. coli bacteria.

Non-Regulatory

General water quality parameters (pH, temperature, chlorine, TDS, hardness, alkalinity) were collected throughout the distribution system at 19 locations in the North and South systems.

Monthly watershed sampling was conducted at 4 long-term sampling locations for total organic carbon, VOCs (Volatile Organic Chemicals), nutrients (nitrate/nitrite, total phosphorus, orthophosphate, etc), coliform density, pH, dissolved oxygen, TDS, and temperature.

Raw water at our intakes and finished water was tested for giardia and cryptosporidium.

- As of April 3rd, **the Willamette basin snowpack was 67% of median.** This is lower than last month when the Willamette basin snowpack was 100% of median.
- Basin precipitation in March was 74% of median, and since the beginning of the water year (October 1 February 1) has been 90% of median.
- The April through September streamflow forecasts in the Clackamas River at Estacada is 102% of median.
- The three-month outlook from the NOAA Climate Prediction Center calls for elevated chances of below normal precipitation for much of the state. There is a slightly elevated chance of below normal temperatures for northwestern Oregon.

